
# Chess Openings For Beginners: Dominate the Board from the First Move

Welcome to the fascinating world of chess openings! As a beginner, understanding the art of opening moves is crucial to setting the foundation for a successful game. This comprehensive guide will empower you with the knowledge and strategies you need to conquer the first phase of the game and gain an edge over your opponents.



# **Chess Openings for Beginners: The Ultimate Step-by- Step Guide to Chess Openings**

★★★★ 4.3 out of 5

Language : English

File size : 3233 KB

Text-to-Speech : Enabled

Screen Reader : Supported

Enhanced typesetting : Enabled

Print length : 122 pages

Lending : Enabled



## **Understanding Chess Openings**

An opening is the initial moves of a chess game, typically involving the first 10-15 moves for each player. These moves set the tone for the rest of the game, controlling the center of the board, developing pieces, and protecting the king. Mastering the principles of openings will enhance your strategic thinking and give you a significant advantage.

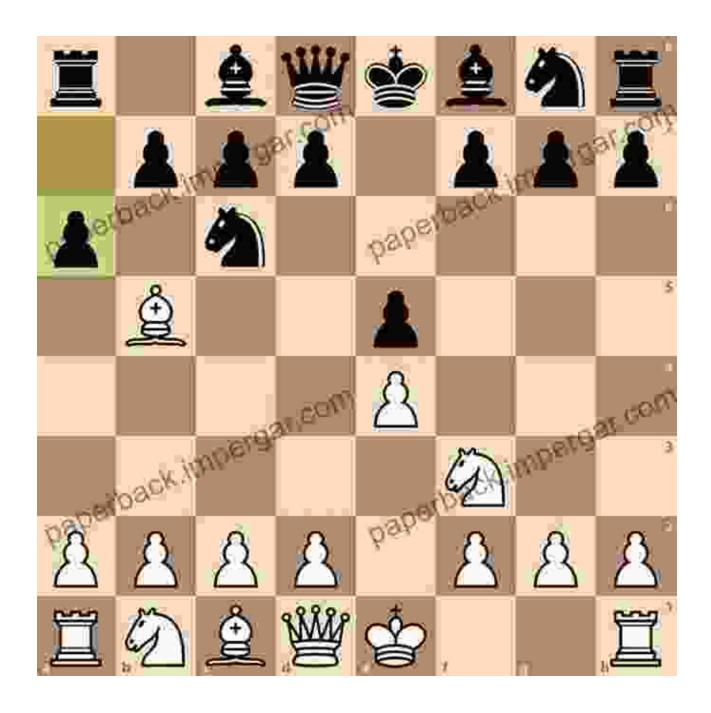
## **Key Principles of Openings**

- Control the Center: The center squares (d4, d5, e4, and e5) are the most valuable in chess. Controlling these squares gives you more mobility, restricts your opponent's movement, and creates attacking opportunities.
- Develop Your Pieces Quickly: Bring your knights and bishops into play as early as possible. Developed pieces are more active, controlling more squares and threatening your opponent's position.
- Protect Your King: Safety first! Castle your king early to protect it from early attacks. Avoid moving your king out too early, as it can become a target for enemy pieces.
- Don't Move the Same Piece Twice: This wastes precious time. Try to move each of your pieces purposefully, developing them towards active squares.

## **Effective Chess Openings for Beginners**

Now let's dive into some effective openings for beginners:

1. The Ruy Lopez (Spanish Opening)



Considered one of the soundest openings, the Ruy Lopez begins with 1. e4 e5 2. Nf3 Nc6 3. Bb5. It gives White control over the center and actively develops the bishop. The Ruy Lopez is suitable for aggressive players who enjoy positional advantages.

#### 2. The Italian Game



The Italian Game starts with 1. e4 e5 2. Nf3 Nc6 3. Bc4. This opening emphasizes rapid development of the bishop, aiming to pin the f6 knight or attack the h7 pawn. It's a flexible opening that can lead to various attacking positions.

### 3. The Four Knights Game




The Four Knights Game opens with 1. e4 e5 2. Nf3 Nc6 3. Nc3 Nf6. This symmetrical opening focuses on controlling the center with the knights. It's a solid choice for beginners who prefer a positional battle over sharp tactics.

#### 4. The Queen's Gambit



The Queen's Gambit is a popular and instructive opening that starts with 1. d4 d5 2. c4. White sacrifices a pawn to gain control over the center and develop their pieces quickly. The Queen's Gambit can lead to both positional and tactical battles.

#### 5. The Sicilian Defense



The Sicilian Defense is a sharp and aggressive response to 1. e4, with Black playing 1. ... c5. This opening favors players who enjoy attacking positions and tactical play. The Sicilian Defense can lead to complex and exciting games.

# **Choosing the Right Opening for Your Style**

The choice of opening depends on your playing style and preferences. If you prefer positional play, choose openings like the Ruy Lopez or Four Knights Game. If you enjoy attacking chess, consider the Italian Game or Sicilian Defense. As you gain experience, you can explore different openings and find ones that suit you best.

### **Tips for Learning Chess Openings**

- Study Master Games: Analyze games played by grandmasters and learn from their opening choices and strategies.
- Practice Regularly: Play online or with friends to practice different openings and improve your understanding.
- Use Opening Databases: Reference opening databases to explore variations, learn common traps, and discover new ideas.
- Don't Memorize Blindly: Understand the principles behind each opening and why certain moves are played. This will help you adapt to different situations.
- Seek Guidance from an Instructor: Consider consulting a chess instructor to receive personalized advice and guidance on opening strategies.


Mastering chess openings is a journey that will enhance your game and bring you closer to chess mastery. By understanding the principles, studying effective openings, and choosing the right openings for your style, you can gain a significant advantage in the opening phase of the game. Remember, the key is to enjoy the process of learning and exploring the fascinating world of chess openings. With dedication and practice, you will

be able to dominate the board from the first move and achieve your chess aspirations.

### Free Download Your Copy of "Chess Openings For Beginners" Today!

Unlock the secrets of chess openings and elevate your game to the next level. Free Download your copy of "Chess Openings For Beginners" today and embark on a journey to chess mastery.

#### Free Download Now



# Chess Openings for Beginners: The Ultimate Step-by-Step Guide to Chess Openings

4.3 out of 5

Language : English

File size : 3233 KB

Text-to-Speech : Enabled

Screen Reader : Supported

Enhanced typesetting : Enabled

Print length : 122 pages


Lending : Enabled





# Unlock the Complexities of American Indian Law with "American Indian Law in a Nutshell"

Welcome to the fascinating world of American Indian law, a complex and dynamic field that governs the relationship between Indigenous peoples, their...



# Master Street Photography: The Ultimate Beginner's Guide

Are you ready to embark on an exciting journey into the world of street photography? Whether you're a complete novice or an aspiring enthusiast,...