
Demystify the Process of Importing: A Comprehensive Guide for Beginners

Importing goods from other countries can be a great way to save money, get access to unique products, and grow your business. However, the process can also be complex and confusing, especially for beginners. This guide will demystify the import process, providing you with the knowledge and confidence to import goods successfully.



Importing From China: Demystify The Process Of Importing And Give You The Confidence To Take It On: Importing Products From China

🛨 🚖 🚖 🛨 5 ou	t	of 5
Language	;	English
File size	;	6888 KB
Text-to-Speech	:	Enabled
Screen Reader	:	Supported
Enhanced typesetting	:	Enabled
Print length	:	101 pages
Lending	:	Enabled



Step 1: Research Your Product

The first step in importing is to research your product. This includes understanding the demand for the product in your target market, the competition, and the regulations governing its import. You should also consider the product's shelf life, storage requirements, and transportation costs.

Step 2: Find a Supplier

Once you know what you want to import, you need to find a supplier. There are many ways to find suppliers, including online directories, trade shows, and referrals from other businesses. When choosing a supplier, consider their reputation, experience, and ability to meet your production and delivery requirements.

Step 3: Get a Quote

Once you have found a supplier, you need to get a quote. The quote should include the price of the goods, the shipping costs, and any other fees that may apply. Be sure to compare quotes from multiple suppliers before making a decision.

Step 4: Place Your Free Download

Once you are satisfied with the quote, you can place your Free Download. Be sure to specify the quantity of goods you want to Free Download, the delivery date, and any other special instructions. You should also make sure that you have a clear understanding of the payment terms.

Step 5: Arrange for Shipping

Once your Free Download is placed, you need to arrange for shipping. You can either ship the goods yourself or hire a freight forwarder to handle the process for you. If you are shipping the goods yourself, you will need to find a carrier and book a shipping date. You will also need to prepare the goods for shipping, which may include packaging, labeling, and palletizing.

Step 6: Clear Customs

When the goods arrive at your port of entry, you will need to clear customs. This involves submitting the necessary paperwork to the customs authorities and paying any applicable duties or taxes. You may also be required to provide additional documentation, such as a certificate of origin or a bill of lading.


Step 7: Transport the Goods

Once the goods have cleared customs, you will need to transport them to their final destination. This can be done by truck, rail, or air. You should choose a transportation method that is both cost-effective and efficient.

Step 8: Sell the Goods

Once the goods have arrived at their final destination, you can start selling them. You can sell the goods through your own retail store, online marketplace, or wholesale distributor. You should develop a marketing plan to promote your products and attract customers.

Importing goods can be a complex process, but it is also a rewarding one. By following the steps outlined in this guide, you can demystify the import process and give yourself the confidence to take it on. With a little planning and preparation, you can successfully import goods and grow your business.




Importing From China: Demystify The Process Of Importing And Give You The Confidence To Take It On: Importing Products From China

★ ★ ★ ★ 5 out of 5Language: EnglishFile size: 6888 KBText-to-Speech: Enabled


Screen Reader	:	Supported
Enhanced typesetting	:	Enabled
Print length	;	101 pages
Lending	;	Enabled





Unlock the Complexities of American Indian Law with "American Indian Law in a Nutshell"

Welcome to the fascinating world of American Indian law, a complex and dynamic field that governs the relationship between Indigenous peoples, their...



Master Street Photography: The Ultimate Beginner's Guide

Are you ready to embark on an exciting journey into the world of street photography? Whether you're a complete novice or an aspiring enthusiast,...