
Prey Game Guide And Walkthrough: The Ultimate Guide to Surviving Talos I

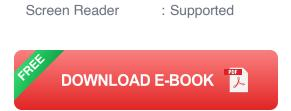
Prey is a first-person shooter video game developed by Arkane Studios and published by Bethesda Softworks. The game was released on May 5, 2017, for Microsoft Windows, PlayStation 4, and Xbox One. Prey is set in the year 2032, and the player takes control of Morgan Yu, a scientist who awakens on the space station Talos I to find it overrun by hostile aliens. The game's objective is to escape Talos I and uncover the mystery behind the alien invasion.

Prey is a first-person shooter game with a focus on exploration and survival. The player controls Morgan Yu, who can use a variety of weapons and abilities to fight off the alien invaders. The game features a large and open-ended environment, which the player can explore at their own pace. Prey also features a number of side quests and optional objectives, which can be completed to earn rewards and experience points.

Prey is set in the year 2032, and the player takes control of Morgan Yu, a scientist who awakens on the space station Talos I to find it overrun by hostile aliens. The game's objective is to escape Talos I and uncover the mystery behind the alien invasion.



Prey Game Guide and Walkthrough



As Morgan Yu, the player must explore the space station, fight off the alien invaders, and solve puzzles in Free Download to escape. Along the way, the player will learn more about the alien invasion and the fate of the crew of Talos I.

- Morgan Yu: The player character, a scientist who awakens on Talos I to find it overrun by aliens.
- January: A doctor who helps Morgan escape from Talos I.
- Alex Yu: Morgan's brother, who is also a scientist on Talos I.
- Mikhaila Ilyushin: A Russian cosmonaut who is also stranded on Talos I.
- Danielle Sho: A security officer who helps Morgan fight off the aliens.

Prey features a variety of weapons that the player can use to fight off the alien invaders. These weapons include:

- Wrench: A melee weapon that can be used to stun or kill enemies.
- **Pistol:** A semi-automatic pistol that is effective against weak enemies.
- **Shotgun:** A shotgun that is effective against groups of enemies.
- Assault rifle: An assault rifle that is effective against all types of enemies.

 Grenade launcher: A grenade launcher that can be used to clear out large groups of enemies.

In addition to weapons, Morgan Yu can also use a variety of abilities to fight off the alien invaders. These abilities include:

- Typhon powers: Morgan can absorb the powers of the Typhon aliens, which can be used to grant Morgan new abilities, such as the ability to mimic objects, teleport, and shoot energy blasts.
- Neuromods: Morgan can use neuromods to upgrade their abilities and gain new ones.
- Suit upgrades: Morgan can upgrade their suit to gain new abilities, such as the ability to withstand more damage or move more quickly.

The following is a walkthrough of Prey:

Chapter 1: Arrival

- Wake up in your apartment and get dressed.
- Leave your apartment and head to the TranStar lobby.
- Talk to January and Alex Yu.
- Board the shuttle to Talos I.

Chapter 2: Arboretum

- Arrive on Talos I and head to the Arboretum.
- Activate the gravity well and enter the Arboretum.

- Explore the Arboretum and find the key to the Crew Quarters.
- Return to the Crew Quarters and unlock the door.

Chapter 3: Crew Quarters

- Explore the Crew Quarters and find the key to the Bridge.
- Return to the Bridge and unlock the door.

Chapter 4: Bridge

- Explore the Bridge and find the key to the Life Support systems.
- Return to the Life Support systems and unlock the door.

Chapter 5: Life Support

- Explore the Life Support systems and find the key to the Reactor.
- Return to the Reactor and unlock the door.

Chapter 6: Reactor

- Explore the Reactor and find the key to the Escape Pod.
- Return to the Escape Pod and unlock the door.

Chapter 7: Escape


• Escape from Talos I and return to Earth.

Here are some tips and tricks for playing Prey:

- Explore the environment thoroughly. There are many hidden items and secrets to be found in Prey.
- Use your abilities wisely. Morgan Yu's abilities can be very powerful, but they can also be used against you.
- Upgrade your suit and weapons. Upgrading your suit and weapons will make you more powerful and able to withstand more damage.
- Don't be afraid to experiment. Prey is a game that encourages experimentation. Try different weapons and abilities to see what works best for you.

Prey is a challenging and rewarding game that offers a unique and immersive experience. The game's large and open-ended environment, combined with its focus on exploration and survival, make it a must-play for fans of first-person shooters.


If you're looking for a game that will challenge you and keep you entertained for hours on end, then Prey is definitely worth checking out.



Prey Game Guide and Walkthrough

🚖 🚖 🚖 🌟 🗧 5 ou	t of 5
Language	: English
File size	: 838 KB
Text-to-Speech	: Enabled
Enhanced typesetting	: Enabled
Print length	: 227 pages
Lending	: Enabled
Screen Reader	: Supported





Unlock the Complexities of American Indian Law with "American Indian Law in a Nutshell"

Welcome to the fascinating world of American Indian law, a complex and dynamic field that governs the relationship between Indigenous peoples, their...



Master Street Photography: The Ultimate Beginner's Guide

Are you ready to embark on an exciting journey into the world of street photography? Whether you're a complete novice or an aspiring enthusiast,...