
# The Ultimate Guide to Getting Your Motorcycle License on the First Try

Getting your motorcycle license can be a daunting task, but it doesn't have to be. This comprehensive guide will walk you through everything you need to know, from choosing the right motorcycle to passing the written and skills tests.



### Motorcycle License: How To Get Motorcycle License At The First Time





#### **Choosing the Right Motorcycle**

The first step to getting your motorcycle license is choosing the right motorcycle. There are many different types of motorcycles available, so it's important to do your research and find one that's right for you.

Here are a few things to consider when choosing a motorcycle:

Your experience level: If you're a new rider, you'll want to choose a motorcycle that's easy to handle and has a low center of gravity. As you gain experience, you can move up to a more powerful motorcycle.

- Your height and weight: Make sure the motorcycle you choose is a good fit for your height and weight. You should be able to reach the handlebars and footpegs comfortably.
- Your budget: Motorcycles can range in price from a few thousand dollars to over \$100,000. Set a budget before you start shopping so you don't overspend.

#### **Getting Your Motorcycle License**

Once you've chosen a motorcycle, you'll need to get your motorcycle license. The requirements for getting a motorcycle license vary from state to state, but the general process is as follows:


- Take a motorcycle safety course: Most states require new riders to take a motorcycle safety course before they can get their license.
   These courses teach you the basics of motorcycle riding, including how to operate a motorcycle, how to handle different road conditions, and how to avoid accidents.
- 2. Pass the written test: The written test covers the rules of the road, motorcycle safety, and motorcycle operation. You'll need to score a certain percentage on the written test in Free Download to pass.
- 3. **Pass the skills test:** The skills test is a practical test that assesses your ability to ride a motorcycle. You'll be required to perform a variety of maneuvers, such as starting and stopping, turning, and braking.

#### **Tips for Getting Your Motorcycle License on the First Try**

Here are a few tips to help you get your motorcycle license on the first try:

- Study hard for the written test: The written test is a key part of getting your motorcycle license. Make sure you study the material thoroughly so you can pass the test with flying colors.
- Practice your riding skills: The more you practice riding a
  motorcycle, the better prepared you'll be for the skills test. Practice in a
  variety of conditions, including different road surfaces and traffic
  conditions.
- Stay calm and confident: It's normal to be nervous when taking the skills test. However, it's important to stay calm and confident. If you make a mistake, don't panic. Just take a deep breath and try again.

Getting your motorcycle license can be a rewarding experience. It gives you the freedom to explore the open road and enjoy the thrill of riding a motorcycle. By following the tips in this guide, you can increase your chances of getting your motorcycle license on the first try.



### Motorcycle License: How To Get Motorcycle License At The First Time

★ ★ ★ ★ ★ 5 out of 5

Language : English

File size : 2358 KB

Text-to-Speech : Enabled


Screen Reader : Supported

Enhanced typesetting: Enabled

Print length : 137 pages

Lending : Enabled





## Unlock the Complexities of American Indian Law with "American Indian Law in a Nutshell"

Welcome to the fascinating world of American Indian law, a complex and dynamic field that governs the relationship between Indigenous peoples, their...



# Master Street Photography: The Ultimate Beginner's Guide

Are you ready to embark on an exciting journey into the world of street photography? Whether you're a complete novice or an aspiring enthusiast,...